

# BUSINESS AND LOGISTICS POSSIBILITIES IN AND THROUGH THE ESTONIA

Eero Pärgmäe Deputy Secretary General

**OCT 2011** 







### Trading roads in Europe 15th century



"The government solution to a problem is usually as bad as the problem!"



**Milton Friedman** 





#### Why Estonia?

- Liberal trade and price policy
- No restrictions to the free movement of capital
- Simple and proportional tax system
- A highly progressive environment that offers an efficient way of doing business
- Highly developed infrastructure that supports business development
- Among the most successful countries in the world in attracting inward investment



# Estonia is the heart of the Baltic Sea. Small country but big punch!

#### Area

45,227 km2 (similar in size to Denmark or the Netherlands)

#### **Population**

1.34 million (68% Estonians, 25% Russians) Capital Tallinn (403,000 people)

#### **Distances from Tallinn to:**

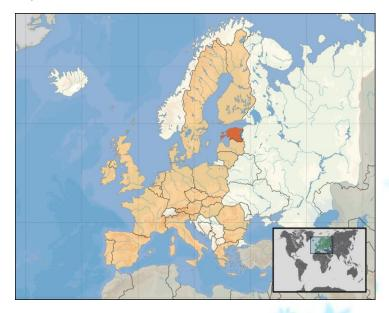
- Helsinki 85 km;
- Riga 310 km;
- St. Petersburg 350 km;
- Stockholm 375 km.

**Currency:** EURO

NATO member state: since 29 March 2004

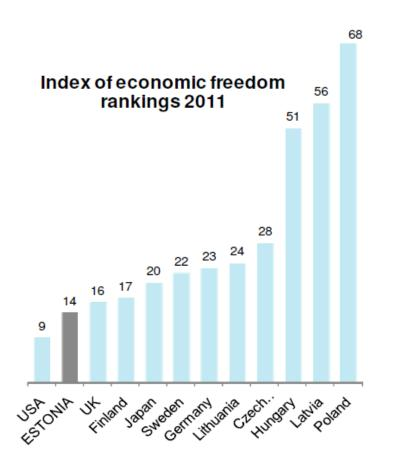
European Union member state: since 1 May 2004

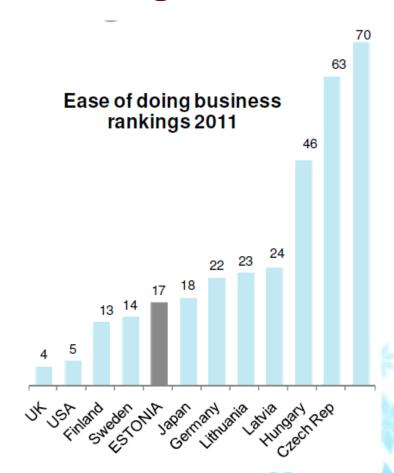
ECD's 34th member country: since 9 December 2010



Country credit ratings
Fitch A+
S&P AA

### High position in business environment rankings

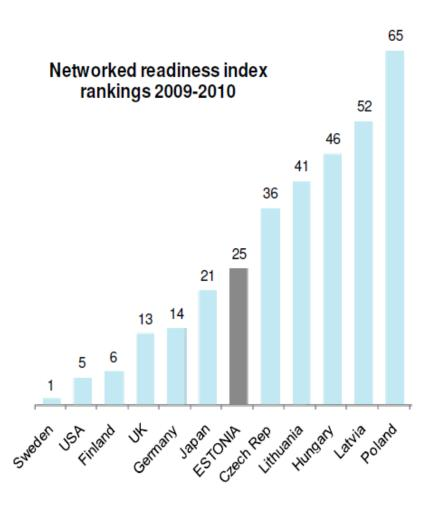


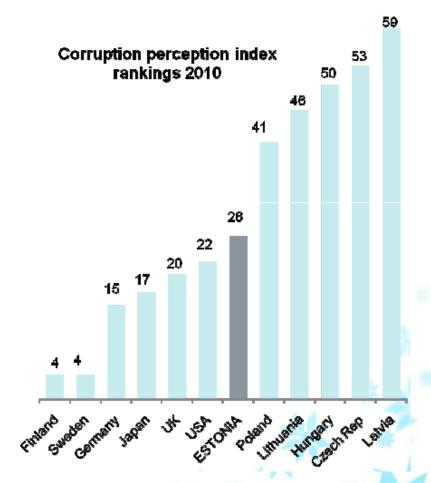


Source: Wall Street Journal; The Heritage Foundation

Source: World Bank Group

#### High e-readiness and low corruption

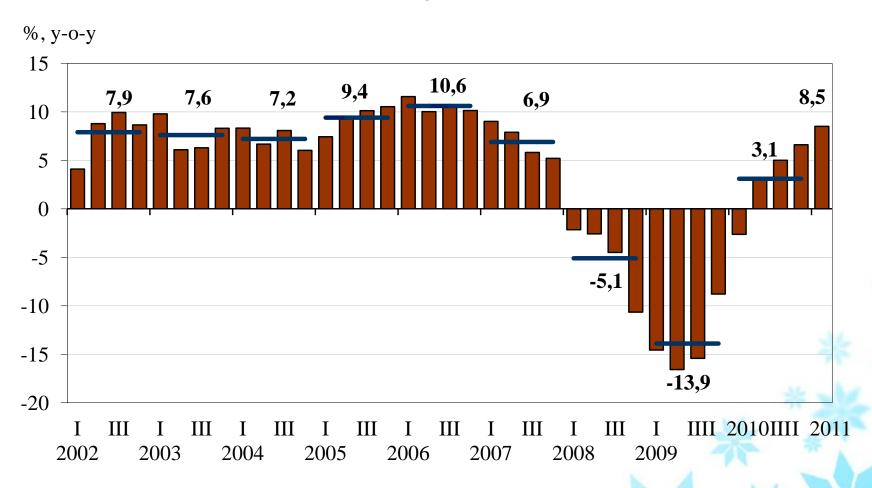




**Source: World Economic Forum** 

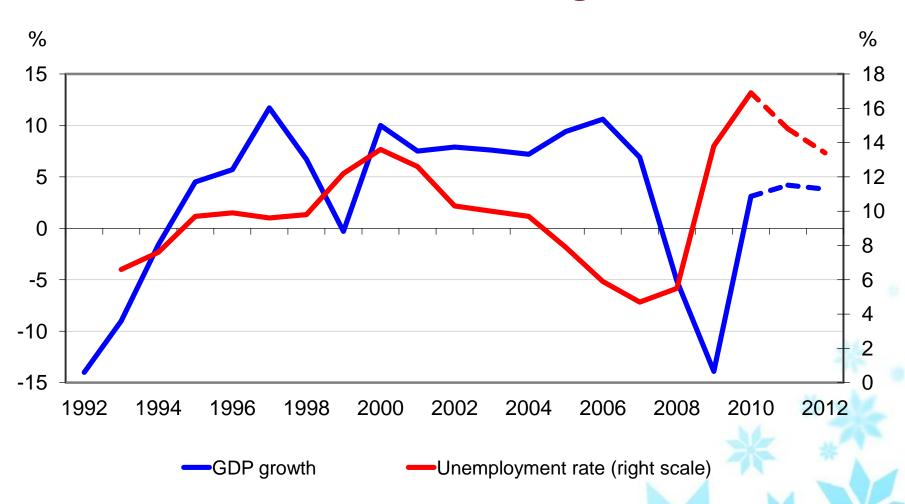
Source: Transparency International

## 8,5% in 1Q 2011 – fastest growing economy in Europe



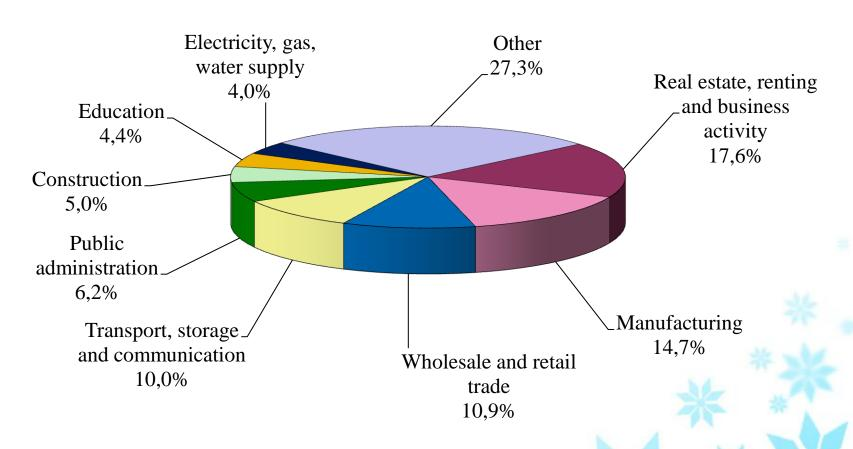
Source: Statistical Office of Estonia

# Impact of crisis: back to the sustainable growth track



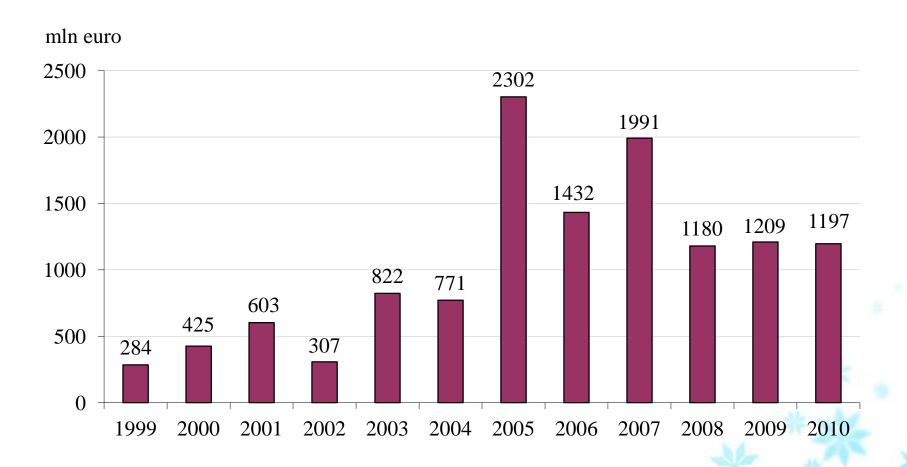
Source: Statistical Office of Estonia, Bank of Estonia

#### **GDP by Economic Activity, 2010**



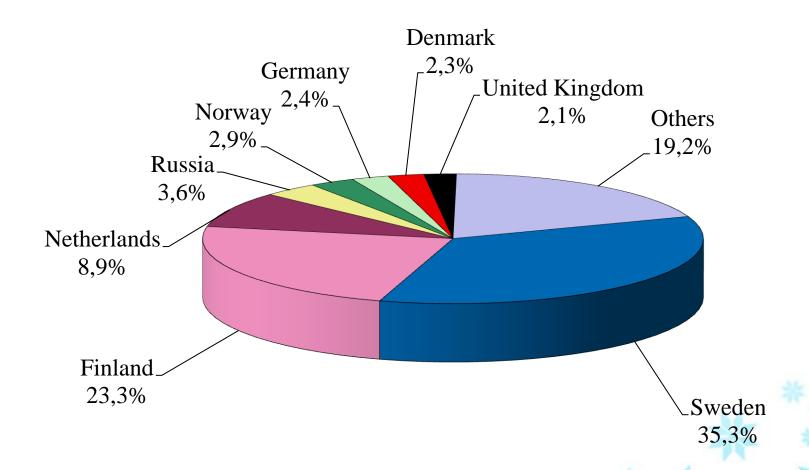
Source: Statistical Office of Estonia

#### **FDI into Estonia**



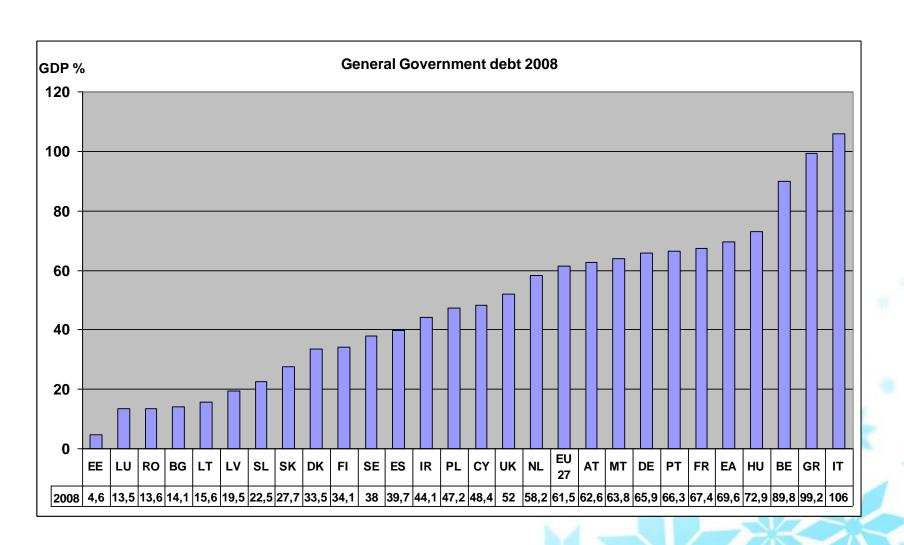
Source: Bank of Estonia

#### FDI into Estonia by Country as of 31.12.2010



Source: Bank of Estonia

### Estonia's public debt is the lowest in the EU, 7,2% in 2010

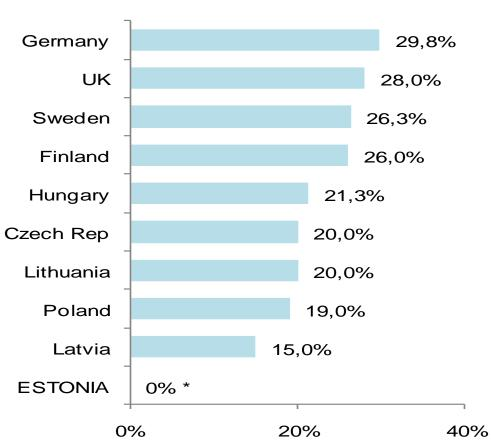




January 1, 2011

#### Simple and favourable tax system

### Statutory tax rate on corporate income, 2009



#### **Key sectors for Estonia**

- ICT
- Transport and logistics services
- Business and financial services
- Industrial machinery and metalworking
- Electronics

#### Information society indicators

- Mobile phones penetration 116%
- Home PC penetration 76%
- Business Online 92%
- Financial Transactions Online 98%
- Schools Online 100%
- Government Online 100%



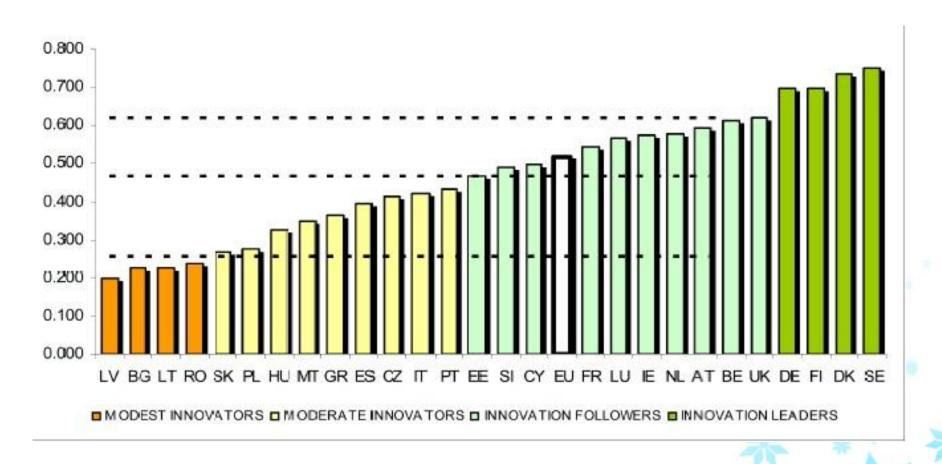
New human right in Estonia: access to wireless internet

## 2011-12 – electromobility pilot project in Estonia



- + 250 fast charging stations
- + grant program for private individuals and companies

### Future Development Plans European Innovation Scoreboard 2010



Source: European Innovation Scoreboard 2010

### **TRANSIT & LOGISTICS**



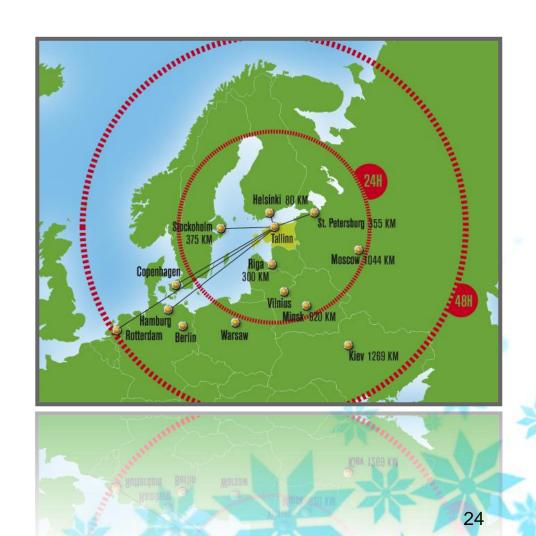
# Transport sectors share in service exports



Service export	2009 (MEUR)	2010 (MEUR)	2010 share
All services	1 358	1 312	
Incl. maritime and rail transport	485	546	41%
maritime transport	270	278	21%
rail transport	215	268	20%

#### Estonia is well positioned as a gateway

- Estonia access to a market of 300 million customers
- All regional centres are at 24h reach
- Estonia is well connected with all of these centres via sea, rail and road network



#### Very good connections to the EAST



#### Transport and logistics services

- Logistics has for long been a strategically important and comprehensive sector in Estonia
- Estonia has a well-developed infrastructure network with different modes of transportation: railway, road, sea and air transport
- The logistics sector employed nearly 37 300 people in 2009
- •Total turnover of the sector has been increasing rapidly over the past five years. In 2009 the turnover totalled 3.6 billion EUR out of which export formed 50%.

#### **Advantages of Estonia:**

- Well-developed infrastructure that supports the development of the sector
- High know-how, skilled and low cost labour in logistics services offer profitable business opportunities
- Stable environment and sector regulations

#### The latest state investments in logistics

- The repair of Rail Baltic railway infrastructure is completed in 2011
- Container terminal expansion in the port of Muuga (70 hectares, 2 additional quays)
- New border station Koidula opened in September 2011 (perishable and refrigerator cargo handling became possible)
- Since 01.08.2011 the electronic queue system for road transport is applied on EE-RU border, new parking and resting areas are built next to the border crossing points.

### **Thank You!**

More information: <a href="https://www.mkm.ee">www.mkm.ee</a>

eero.pargmae@mkm.ee